
Run



Run

Move your legs in a speed faster than walking while pumping your arms.

Climb



Climb

Raise your arm straight over your head and opposite knee to hip height. Switch sides and repeat.

Criss-Cross Jump




Criss-Cross Jump

Stand with your feet shoulder-width apart. Jump up, crossing one foot over the other, and land with your feet crossed. Jump again, uncrossing your legs, and land in the starting position. Switch legs and repeat.



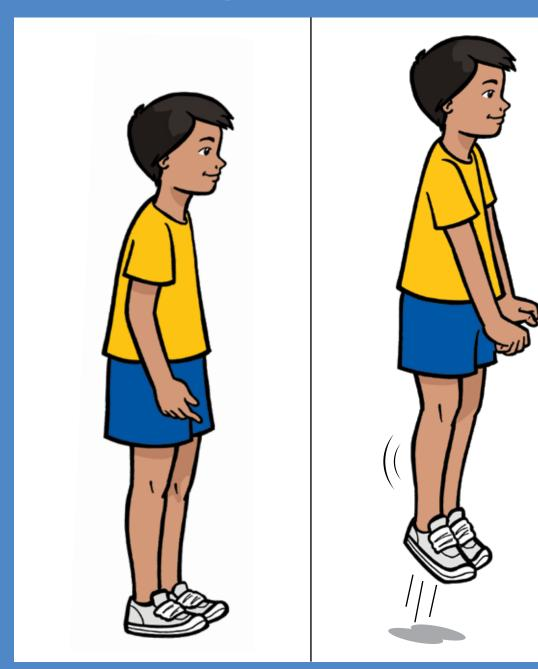
Ski Jump



Ski Jump

Stand with your feet together. Tuck and bend your elbows to resemble a skier. Bend your knees and jump from side-to-side while keeping your feet together as you jump.


Pogo Jump



Pogo Jump

Stand with your feet together. Bring your fists together in front of your body like you are holding a pogo stick. Jump pushing off with your toes while keeping your legs straight. Land on the balls of your feet and immediately repeat the jump.

Toe Tap



Toe Tap

Stand with your feet together. Tap your toes with one foot to the side and return to the starting position. Tap the toes of your other foot to the side and return to the starting position.


Hop



Hop

Stand on one leg and bend the other leg behind you. Take off straight up into the air and land on the same leg. Repeat several times. Then switch legs and repeat.

Jump



Jump

Start with feet hip-width apart. Bend your knees. Take off and land on two feet. Swing your arms forward and upward while you are jumping.

Jumping Jack



Jumping Jack

Jump and land with your legs apart while bringing your hands together over your head. Keep your arms straight. Jump again and bring your feet together and your arms back down to your sides.



Leap



Leap

Stand with your feet together. Spring forward like you are taking a large step. Land on one foot and then bring your feet together. Switch legs and repeat.

March



March

Stand up tall and keep your shoulders back. Bend your elbows and swing your arms while bringing your opposite knees up high.

Squat



Squat

Stand with your feet shoulder-width apart. Bend your knees and sit back as if you are sitting in a chair. Try to keep your back straight and your heels on the floor.

Department of

Forward Lunge




Forward Lunge

Bend your arms at your side. Step forward with one foot, bend both your knees, and lower your body close to the ground. Keep your back as straight as possible. Repeat by stepping forward with your other foot.

Overhead Press





Overhead Press

Stand with your feet shoulder-width apart. Raise your arms to shoulder height forming a "T" with your body. Bend your elbows to a 90-degree angle with your wrists directly over your elbows. Reach your hands up toward the ceiling and return your elbows to shoulder height.

Opposite Elbow to Knee



Opposite Elbow to Knee

Stand with your feet slightly apart. Raise your arms to shoulder height forming a "T" with your body. Bend your elbows to a 90-degree angle with your wrists directly over your elbows. Bring one knee up and across your body while bringing the opposite elbow down to meet your raised knee. Repeat using your other knee and elbow.



Reverse Fly






Reverse Fly

Stand with your feet shoulder-width apart and slightly bend your knees. Bend forward from your waist. Bend your elbows and bring your fists together in front of your chest. Keeping your elbows bent, lift your arms out to the sides, squeezing your shoulder blades together. Return to the starting position.

Standing Calf Raise




Standing Calf Raise

Stand with your feet hip-width apart.

Slowly raise your body up onto the balls of your feet while squeezing your calf muscles. Lower your heels back to the floor.

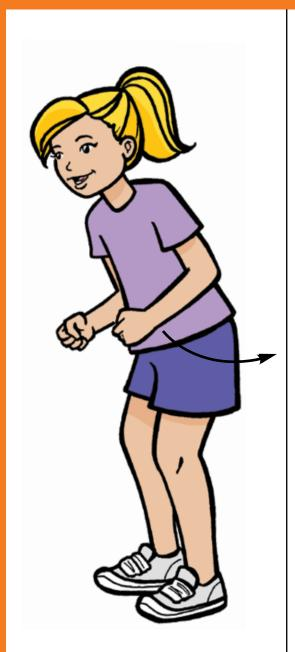
Biceps Curl



Biceps Curl

Stand with your feet hip-width apart.
With your arms at your sides and your palms facing out, bend your elbows and slowly bring your hands to your shoulders.
Return to the starting position.

Triceps Kickback





Triceps Kickback

Stand with your feet hip-width apart.

Bend forward slightly from your waist.

Bend and tuck your elbows while keeping them glued to your sides. Extend your arms so your hands reach back and your arms straighten. Return to the starting position.


Arm Circles



Arm Circles

Stand with your feet hip-width apart.
Raise your arms to shoulder height
forming a "T" with your body. Slowly
make small circular motions with both
of your arms.

Boat Pose



Boat Pose

Sit with your legs stretched out in front of you and your hands flat on the floor. Bend your knees and lift your ankles up to form the letter "V" from your chest to your knees. Lift your hands slightly off the ground, keeping them at your side. Hold the pose and breathe deeply.



Downward Dog Pose



Downward Dog Pose

Start with your knees and hands flat on the ground. Lift your hips up until your legs and arms are straight and your body looks like an upside-down "V." Relax your head. Hold the pose and breathe deeply.



Side Stretch




Side Stretch

Stand with your feet hip-width apart.

Reach your arms up alongside your head and slowly bend to the side from your waist. Hold the pose and breathe deeply.

Switch sides and repeat.

Mountain Pose



Mountain Pose

Stand with your feet hip-width apart.

Reach your arms up alongside your head.

Relax your shoulders and look straight

ahead. Hold the pose and breathe deeply.

Star Pose



Star Pose

Step your feet out wide and bend your knees slightly. Stretch your arms out with your palms facing the floor. Reach out through your fingertips and relax your shoulders. Hold the pose and breathe deeply.



Standing Forward Bend Pose




Standing Forward Bend Pose

Stand with your feet hip-width apart. Bend slowly at your waist. Reach your hands toward your feet while keeping your legs straight or with your knees slightly bent. Keep your head, neck, and arms loose and relaxed. Hold the pose and breathe deeply.



Warrior I Pose



Warrior I Pose

Take a big step forward with one foot.

Turn your back foot out 45 degrees. Bend your front knee so it is directly above the ankle. Keep your hips facing forward and reach your arms up alongside your head with your palms facing each other. Hold the pose and breathe deeply. Repeat by stepping forward with your other foot.

Warrior II Pose



Warrior II Pose

Take a big step forward with one foot.

Turn your back foot out. Open your back hip and torso to face the side of the room. Lower your arms to shoulder height, with one arm reaching out over your front leg and the other arm stretched out over the back leg. Turn your head forward and look out over the fingertips of your front hand. Hold the pose and breathe deeply. Repeat by stepping forward with your other foot.



Tree Pose



Tree Pose

Balance on one leg. Place the sole of your opposite foot on the inside of your standing leg, either above or below your knee joint. Reach your arms up alongside your head. Hold the pose and breathe deeply. Switch legs and repeat.

Chair Pose



Chair Pose

Stand with your feet together. Bend your knees and pretend to sit in a chair. Reach your arms up alongside your head. Try to keep your back straight and your heels on the floor. Hold the pose and breathe deeply.

