

A to Z maze

Follow the CAPITAL letters to help A find Z!

Level 2

		B	C	D	E	F
B	q	c	d	a	f	G
P	O	N	M	L	x	H
Q	a	q	o	K	J	I
R	S	T	u	v	k	J
S	a	U	v	w	g	n
t	d	V	f	o	a	y
b	X	W	X	Y		

a to z maze

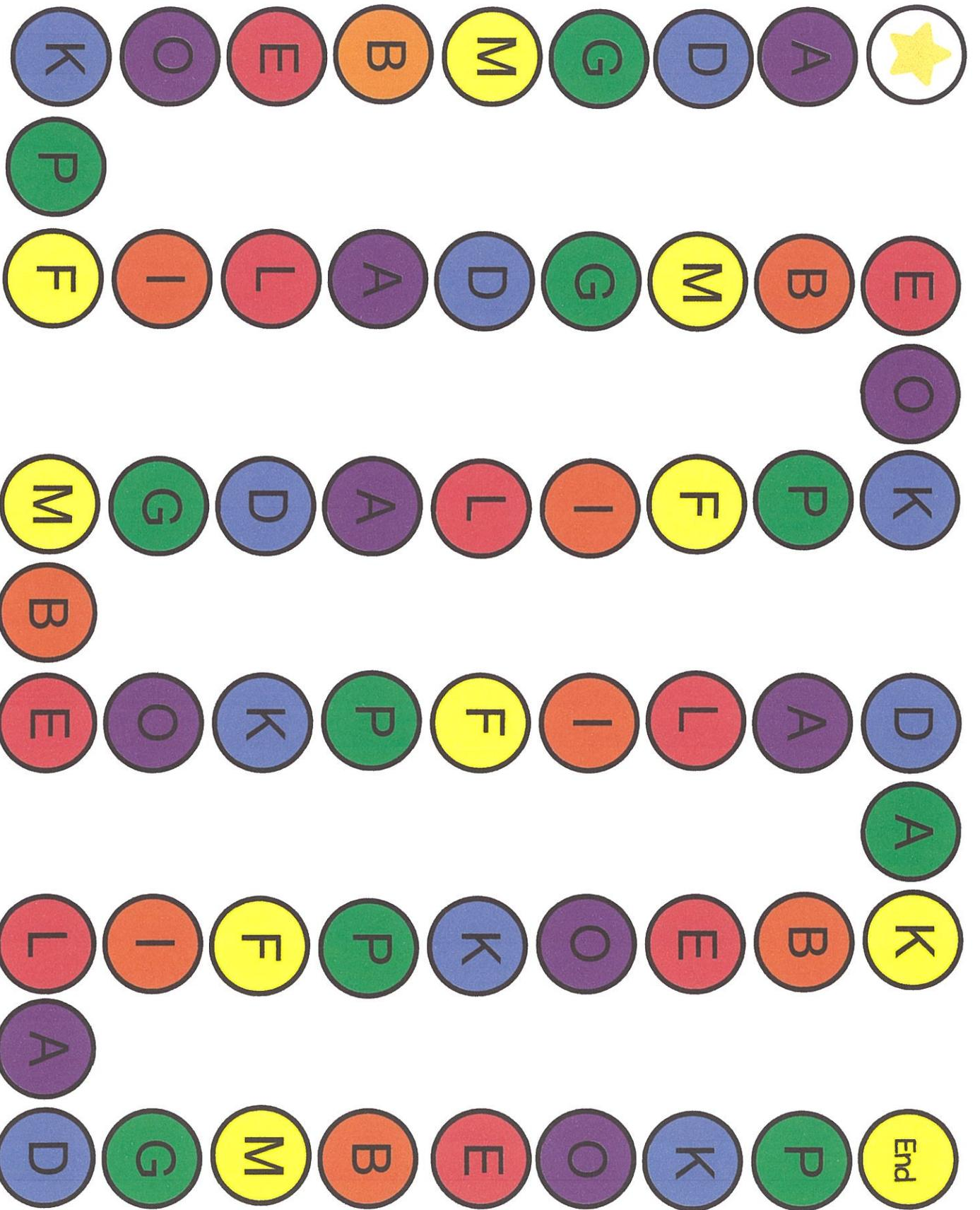
Follow the lower case letters to help a find z!

Level 2



		b	j	a	G	O
b	q	c	i	j	k	l
c	D	G	h	I	L	m
d	e	f	g	R	G	n
E	t	s	r	q	p	o
s	X	t	S	R	W	p
R	V	u	v	w	x	y
b	z	J	H	X		







i

d

o

j

g

k

c

h

k

g

j

o

d

i

y

b

e

c

s

e

b

y

i

d

o

j

h

s

e

b

y

i

d

o

j

d

i

y

b

e

s

h

c

k

i

g

k

c

h

s

e

b

y

h

g

k

c

h

s

e

b

y

h

g

k

c

h

s

e

b

y

End

s

h

c

k

g

j



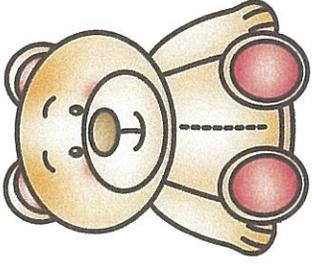
o

d

Bb

Dd




Ff



Aa

Cc




Ee



hn

ij

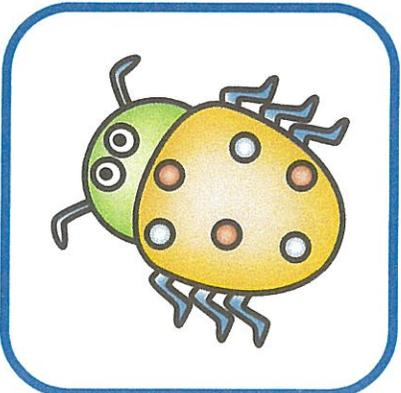
li



gg

ii


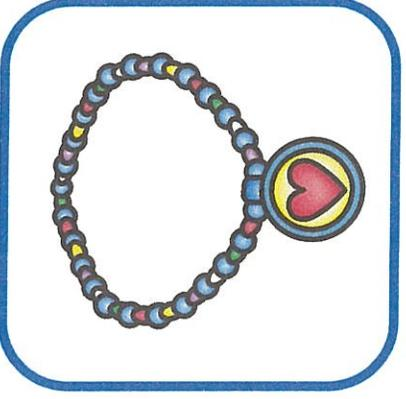
kk



nn

pp



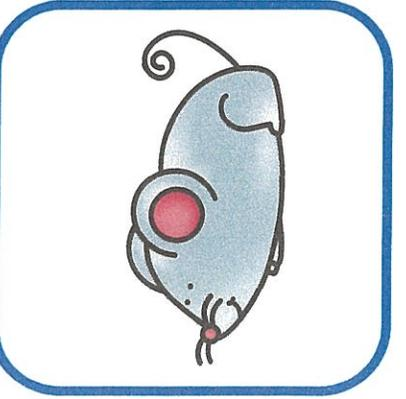
rr



mm

oo



qq



Tt

Vv


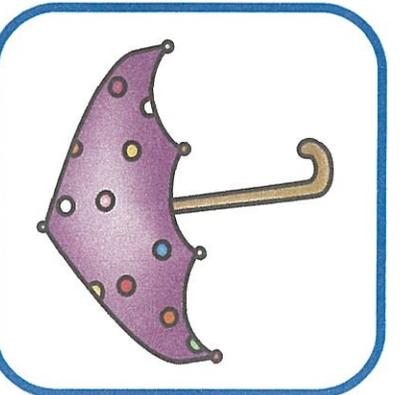

Xx



Ss

Uu

Ww



Zz



Yy

